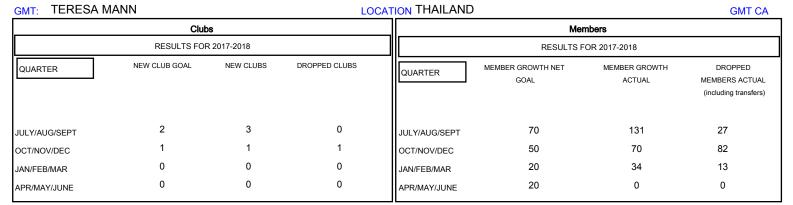
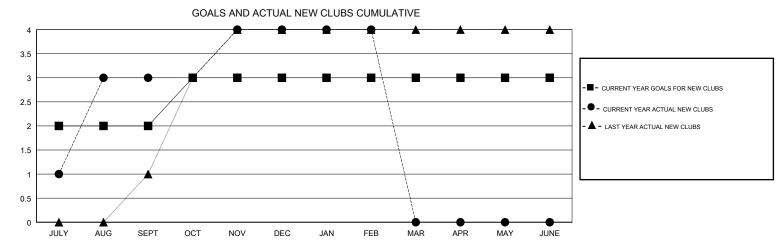


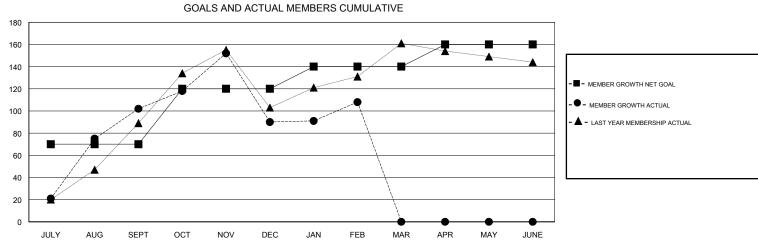
## MONTHLY MEMBERSHIP PROGRESS REPORT

## District 310 D

Results as of: 02/28/2018







| DROPPED CLUBS: 1  DROPPED MEMBERS |     | 24 CLUBS OF 74 ADDED 1 OR MORE<br>NEW MEMBERS | GENDER DISTRIBUTION  MALE 1,085 (62.97%)  FEMALE 638 (37.03%)  Women Percentage Fiscal Year Goal: 50% |    |
|-----------------------------------|-----|---|---|----|
| DECEASED                          | 5   | CLICK HERE FOR CUMULATIVE  MEMBERSHIP DATA    | TOTAL FAMILY UNIT MEMBERS   | 50 |
| CLUB CANCELLED                    | 26  |   |   | 00 |
| OTHER                             | 91  |   | FAMILY MEMBERS PAYING HALF DUES   | 30 |
| TOTAL                             | 122 |   |   |    |